RELEASE OF GCE 'N' LEVEL RESULTS 18 DECEMBER 2023 (MONDAY) 2:00 PM



Dear students,

You have worked hard to reach this stage. Let's celebrate your efforts!



Finally, we are going to get our results!



Remember that while everyone's educational journey is different, we can each have a fulfilling outcome!



Thinking about Your Next Step?

Consider these questions!

Where do I want to go?



How Do
I Get There?

Who am I?



MySkillsFuture Student Portal


A one-stop portal that empowers you to embark on a journey of self-discovery and make informed education and career choices.

Use the information and tools to explore various education and career pathways and take charge of your future.

Where can we find more information?









https://go.gov.sg/whats-next-nlevel

https://go.gov.sg/whats-next-nlevel

Post-Secondary Education

Learn more about the admissions exercises and programmes



Learn more about the post-secondary education institutions



https://moe.gov.sg/post-secondary/overview

Explore different jobs and industries with On My Way (OMW). Find out if your career goal and educational pathway match your interests, values and ambitions. https://www.nyc.gov.sg/omw/home



KNOW IT ALL

provides consolidated information about different jobs and industries - key responsibilities, skills, career paths and more!



A Day in the Life of a Food Technologist

DAY IN THE LIFE

takes you into the lives of different professionals and give you a glimpse of their jobs and what it entails through the medium of videos.



TASTER PROGRAMMES

are micro-experiences of different job roles that allow you to get a taste of working life and help you decide what to study to achieve your career aspirations!





Additional Resources

- JIE Booklet
- Understanding JIE
 https://www.moe.gov.sg/post-secondary/admissions/jie
- ITE Prospectus https://www.ite.edu.sg/admissions/prospectus
- Which admission exercises am I eligible for?
 https://www.ite.edu.sg/admissions/full-time-courses

Concerned about your next steps?

Stop

 Calm yourself down. Take a few deep breaths.

Think

- Think through the different options that are available for you. Keep things in perspective.
- Remember that the N-Level is one part of your life journey and not the destination.

Do

- Approach a trusted adult and seek his/her help. Have a conversation with this person about what would be best for you.
- Make a decision and take action based on your options.

When you receive your results, you may experience a range of emotions.

Managing these emotions well will allow you to stay calm and make rational decisions.

Reaching out for help is a sign of strength, not weakness.

If you have any questions about your options or are not coping well, do reach out to someone you trust and speak with them. It could be a parent/guardian, teacher, ECG Counsellor, School Counsellor or a friend that you can talk to.


Is there someone we can speak with?



Support is readily available for you.

Reach out to an ECG Counsellor!

Who can we go to for ECG advice?



Consult your Form Teachers

OR

Make an appointment to speak with school's ECG Counsellor at https://cal.gov.sg/pqemp1y43nbjxcgk55 x136rw



Make an ECG counselling appointment via the

ECG Centre @ MOE (Grange Road) at https://go.gov.sg/moe-ecg-centre



Support is readily available for you.

COURSE CONSULTATION @ ITE

ITE Headquarters & ITE College Central

Tel: 1800 222 2111 / 6590 2211

Email: training@ite.edu.sg or college_central@ite.edu.sg

ITE College East

Tel: 6590 2262

Email: college_east@ite.edu.sg

ITE College West

Tel: 6590 2628

Email: college_west@ite.edu.sg

Keep a lookout for some of these signs in your peers or in yourself

How can we support one another?



Increased irritability, restlessness, agitation, stress and anxiety

Sending or posting moody messages on social media

Talking about death or dying

Reacting differently or gradually losing interest in things they used to like

Eating more than usual or having a much reduced appetite

Sleep pattern changes with difficulty falling asleep or oversleeping

Slowing down of energy levels

If you notice any of these signs in yourself or your friends, have a chat with your school counsellor or teacher Or contact SOS 24-hour hotline at **1-767** or **1800-221-4444**





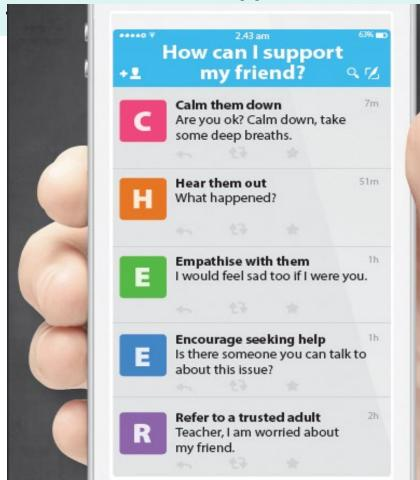
R

Supporting Your Friend

We may each experience different emotions upon receiving the results. You can share your friends' joy by congratulating them or give words of encouragement to friends who may be disappointed with their results.



Keep a lookout for your friends in distress. You can support them in the



Support is readily available for you.

There are other hotlines and chats available if you are more comfortable seeking help using these platforms. Scan the QR code below for a helpful resource.



SOS provides round-the-clock emotional support for those in distress, thinking of suicide or affected by suicide.

Call: **1767** Whatsapp: **9151 1767**

(24-hour helpline) (24-hour Care Text)

Community Health Assessment Team (CHAT)

provides personalised and confidential mental health checks and consultation for youths. To speak with a youth support worker, you can:

Visit: CHAT Hub at *SCAPE, #05-05

Call: 6493 6500/ 6501

Email: CHAT@mentalhealth.sg

TOUCHline is a helpline to provide youths with emotional support and practical advice.

Call: **1800-377 2252**

Monday- Friday (Excluding Public Holidays): 9am – 6pm

Carey is an online platform by Care Corner that provides free mental health check-ins with mental health professionals. Find out more at: https://carey.carecorner.org.sg/

mindline.sg is an online platform that provides tools, tips and resources to help you manage your health and well-being. Find out more at: www.mindline.sg



eC2 is an e-Counselling Centre where you can talk to a trained counsellor about the issues you are facing, right where you are.

Chat with a counsellor at:

www.ec2.sg

Monday – Friday (Excluding Public Holidays): 10am – 12pm & 2pm – 5pm



The N-Level examination is not the destination.

It is part of your education journey.

Admissions Exercises Application Timeline

(N-Level Results)

(Start of 2-year *NITEC* and 3-year *Higher Nitec*)

(Start of Polytechnic and 2-year *Higher Nitec* Term)

Dec

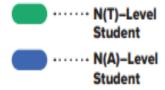
- JIE 'N'
 - JIE 'E'
 - DPP
 - NFP

Jan

- PFP
- DPP

(2nd window of applications)

Apr



1.

Administrative Briefing

Information for 4NA

You will be given the following:

- Results slip
- N level Certificate
- 1 copy of Form N
- 1 copy of ITE's Admission and Traineeship Booklet with scholarship brochure inserted
- 1 copy of Direct Entry Scheme to Polytechnic Programme brochure (for NA students only)
- Indication of Progression to Sec 5NA Form (for NA students who opt to be in S5NA, including those intending to apply for PFP and waiting for DPP confirmation)

Information for 4NT

You will be given the following:

- Results slip
- N level Certificate
- 1 copy of Form N
- 1 copy of ITE's Admission and Traineeship Booklet with scholarship brochure inserted
- 1 copy of e-NFP Invitation Letter for school leaver for student (for students with 0 or 1 Pass)
- 1 copy of e-NFP Invitation Letter for parent/guardian in multiple languages (for students with 0 or 1 Pass)



Important Dates

JIE 'N' & JIE 'E'

- Application*: 18 Dec 2023 (2.30pm) to 21 Dec 2023 (5pm)
- Release of results: 29 Dec 2023 (from 9am)
- Students have until 3 Jan 2024, 11.59pm, to accept or reject the offer.
- * For courses offered under Aptitude-Based Admissions, students may check the interview details online via the ITE application portal from 2.00pm on Friday, 22 December 2023

JIE 'H' (DPP)

- Application : 18 Dec 2023 (2.30pm) to 21 Dec 2023 (5pm)
- Release of results: 22 Dec 2023 (from 2pm)
- Students have until 27 Dec 2023, 11.59pm, to accept the offer or appeal.



Appeal for Review of Results

Procedure for Appeal of Results

- Please approach Ms Lam Jie Yingor General Office (to make payment)
- Individual Appeal Cost Per Subject : \$112.35 for SC & \$113.40 for SPR / IS (inclusive of 7% GST)
- Deadline for submission of Appeal:
 22 December 2023 (Friday) by 12pm



3.

ITE Full-Time and Traineeship Courses



Key Pointers for Students on ITE's Joint Intake Exercise (JIE) for Admission to Nitec Courses

All N(T) students and N(A) students (who are not progressing to 5N(A) or repeating 4N(A)) are eligible for IIE.

Keen competition for Nitec courses, so use all 12 choices wisely!

Participation in Main Phase is key to secure a place in ITE!

If you are keen in the work & learn option, you may consider applying for the ITE Traineeship programme. Do apply in the Main Phase to avoid missing a place in ITE!

If you are unsuccessful in EAE, make sure you apply in Main Phase to avoid missing a place!

If you have received an additional letter, then you are eligible for the 3-year Nitec Programme (eNFP).

If you are eligible for to eNFP, make sure you apply for the 2-year Nite eNFP!

The eNFP helps to build the necessary literacy and numeracy foundations that will enable you to successfully complete your *Nitec* course!

If you are
counter-offered a course,
accept it first before
appealing to another
course you may be more
interested in!

Key Dates for Jan 2024 Intake Exercise

Key Activity	Key Dates	Remarks
Application	18 Dec 2023 (Mon) 2.30pm to 21 Dec 2023 (Thu) 5pm	Apply through the Internet at https://www.ite.edu.sg/apply-for-ITE-courses with NRIC / FIN and Date of Birth. You may also apply using SingPass.
Release of Results	29 Dec 2023 (Fri) from 9am	Check results at https://istudent.ite.edu.sg with web ID and password
Acceptance of Course Offer Period	29 Dec 2023 (Fri) to 3 Jan 2024 (Wed)	Accept course offer at https://istudent.ite.edu.sg with web ID and password



Important Notes

- There is keen competition for places in ITE Nitec.
- Not participating in the Application Phase reduces a student's likelihood of gaining a place in ITE.
- Students keen to apply for the **Traineeship Scheme** should also be reminded to <u>concurrently</u> participate in the Application phase to avoid missing out a place in ITE altogether.



STEP-BY-STEP INFORMATION FOR JIE APPLICATION

Online Application for

2-Year Nitec Courses

3-Year *Nitec* Course with eNFP

(for N(T) courses with 0, 1 pass)

- 1. Go to https://www.ite.edu.sg.
- 2. Click



icon.

3. Under JIE 'N', click Apply Now icon to link to the application website

icon to link to the application website

- 4. At the application website:
 - a) Enter NRIC / FIN and Date of Birth to start application.
 - b) Upon completion of application, applicants will receive their web ID and password.

^{*}Students who are eligible for the 3-Year *Nitec* Course with eNFP are encouraged to go through **both** JIE 'E' and JIE 'N' e-application process



Checking of Posting Results/Accept Course Offer

STEP-BY-STEP INFORMATION FOR JIE APPLICATION

2-Year *Nitec* Courses

3-Year *Nitec* Course with eNFP (for N(T) courses with 0, 1 pass)

- 1. Go to https://istudent.ite.edu.sg.
- 2. Enter web ID and password.
- 3. Click 'Self-Service' followed by 'Student Admission' followed by 'View Application Results' to view the application results and to accept course offer.



Early Admissions Exercise (EAE) Jan 2024 Intake













Important to note

- Students with confirmed ITE EAE offers are expected to honour your EAE offers.
- You are <u>not allowed</u> to apply for Nitec courses or 3-year Higher Nitec courses at the Joint Intake Exercise (JIE).
- However, you can still apply for the Direct-Entry-Scheme to Polytechnic Programme (DPP) after the release of the GCE 'N' Level results, or Polytechnic Foundation Programme (PFP) after the release of the GCE 'O' Level results, if you qualify.

Important to note

- ITE will be contacting students about the status of your ITE EAE offers via (i) mobile phones or (ii) electronic mail.
- However, in the event that you do not receive the updates from ITE due to unforeseen circumstances (e.g. mobile number has changed since ITE EAE application), you will still be able to check-in with the school on your ITE EAE offer status.
- Please see Ms Daphne Lim or Ms Lam Jie Ying if you have any questions about this.

Direct-entry-scheme to Polytechnic Programme (DPP) Jan 2024 Intake













Application for DPP

Students eligible for the DPP will receive a copy of Form N from the school, inviting you to apply for the DPP.

Application	18 Dec 23 (Mon) 2.30pm – 21 Dec 23 (Thu) 5pm	
Release of results	22 Dec 23 (Fri) 2pm	Check online via ITE application portal
Accept / Reject	22 Dec 23 (Fri) 2pm – 27 Dec 23 (Wed) 11.59pm	Accept / Reject via ITE application portal

Students who do not have a confirmed place in the DPP should submit Indication of Progression to Sec 5NA Form by 28 Dec 2023, 9am, to the General Office and report to Peicai Secondary on 02 Jan 2024 for Secondary 5.

Polytechnic **Foundation Programme** Jan 2024 Intake













Information

- School candidates interested in applying for the PFP should submit Indication of Progression to Sec 5NA Form by 28 Dec 2023, 9am, to the General Office and report to Peicai Secondary on 02 Jan 2024 for Secondary 5 first, while awaiting notification of eligibility and confirmation of a place in the PFP.
- Applications for the PFP will open in <u>January 2024</u>, on the day of the GCE Ordinary Level Examinations results release.
- If you are eligible for the PFP, you will receive a copy of Form P on the day of the release of the O-Level examination results, inviting you to apply for the PFP.



Further Information on PFP

- For more information on the DPP and the PFP, please visit these websites:
 - Direct-Entry-Scheme to Polytechnic Programme (**DPP**)
 http://www.ite.edu.sg/wps/portal/definitely-des/
 - Polytechnic Foundation Programme (**PFP**)
 https://pfp.polytechnic.edu.sg/PFP/index.html



Other Information

Student who have met the eligibility criteria and would like to progress to Sec 5NA

- To submit Indication for Progression to Sec 5NA Form by 28 Dec 2023, 9am, to the General Office.
- Collect the Sec 5N booklist (from General Office) and purchase the relevant books.
- Report to school <u>Tuesday 2 Jan 2024</u> in proper school attire and neat appearance.

IT Access

Students who need access to laptops/computer for your registration, please inform your FT.



Grade Conversion Table

(for Progression to Sec 5N)

School O-L	evel Prelim	N(A)-Level	
Mark	Grade	Mark	Grade
65-100	A1, A2, B3	75-100	1
50-64	B4, C5, C6	70-74	2
45-49	D7	65-69	3
40-44	E8	60-64	4
0-39	9	50-59	5
0-38		0-49	6

Grade Conversion Table

Computation of ITE Aggregate Points for N(T) subjects

N(T) Grades	ITE Aggregate Points
A	1
В	2
С	3
D	4
U	5

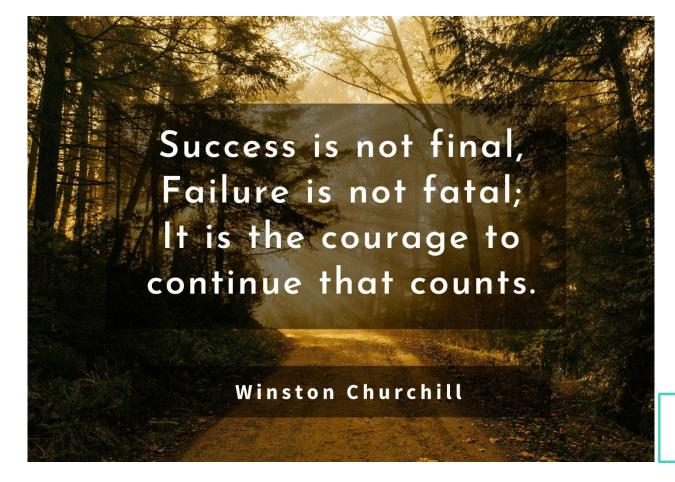
Computation of ITE Aggregate Points for N(A) subjects

N(A) Grades	ITE Aggregate Points
1,2	1
3	2
4	3
5	4
U	5



Collection of SGC

- Please note that you will receive a text message from your Form teachers when the SGC is ready for collection which will generally be in the month of Feb/Mar for 4NT and Apr/May for 4NA.
- Things to note when collecting your SGC:
 - 1. Please sign in at the guard post.
 - 2. Report to general office and inform the front desk that you are collecting your SGC.
 - 3. The front desk staff will get you to acknowledge that you have collected the SGC.
 - 4. You are reminded to dress appropriately when entering the school compound.
 - 5. You are not allowed to loiter around the school compound. Kindly leave the school after collection.



All the very best in your next lap!

